

University of Florida Police Department 2015 Response to Resistance

Chief Linda J. Stump-Kurnick



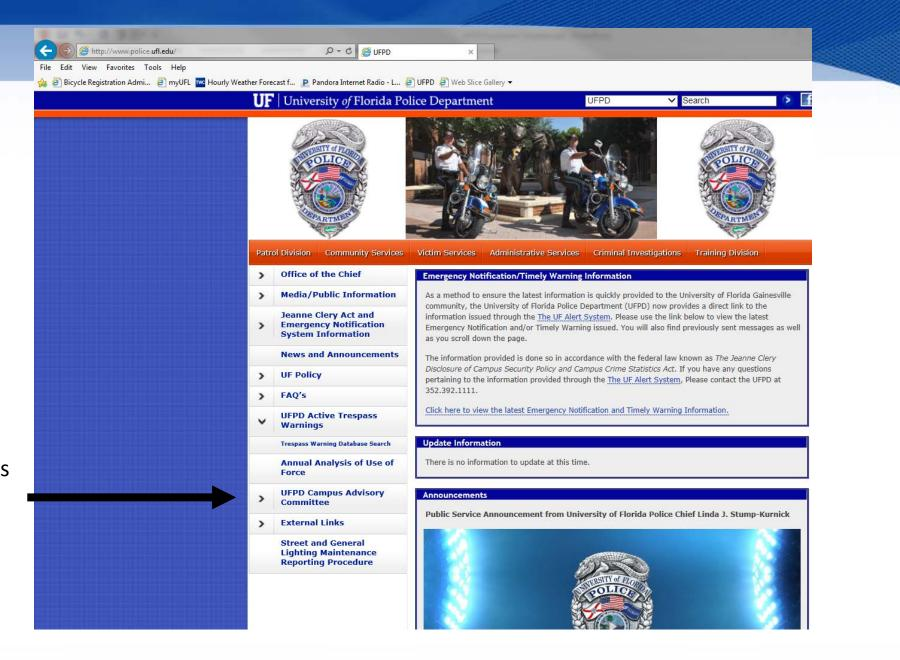
This Presentation Will Provide

•A brief overview of Police Department operations and response to resistance training.

•An overview of response to resistance incidents for 2015.

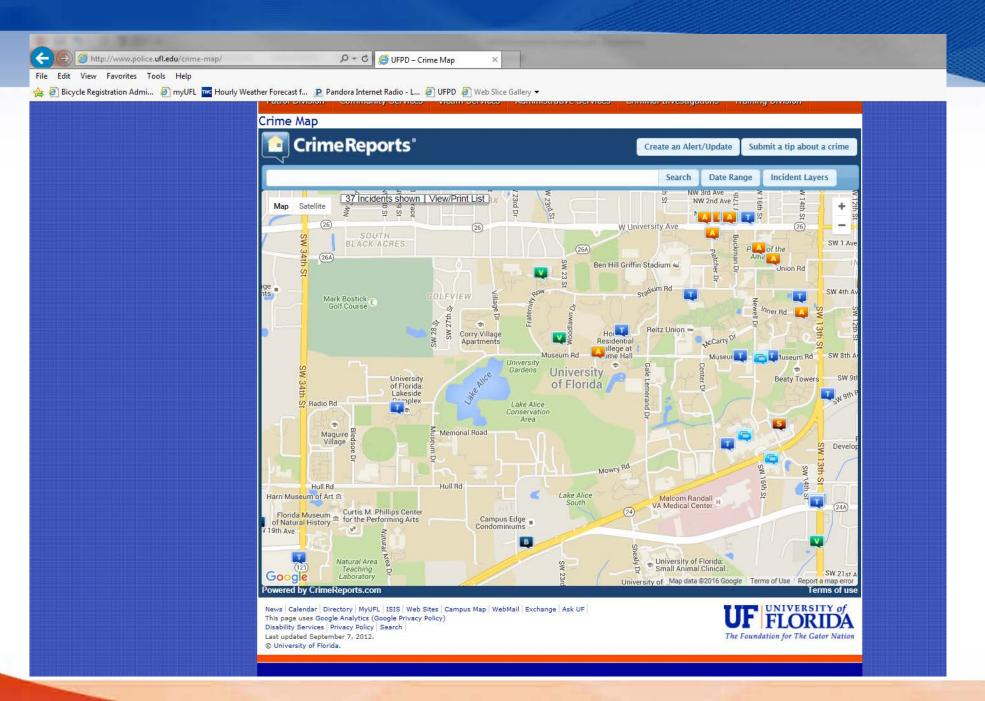
•A comparison of response to resistance statistics with local law enforcement agencies.



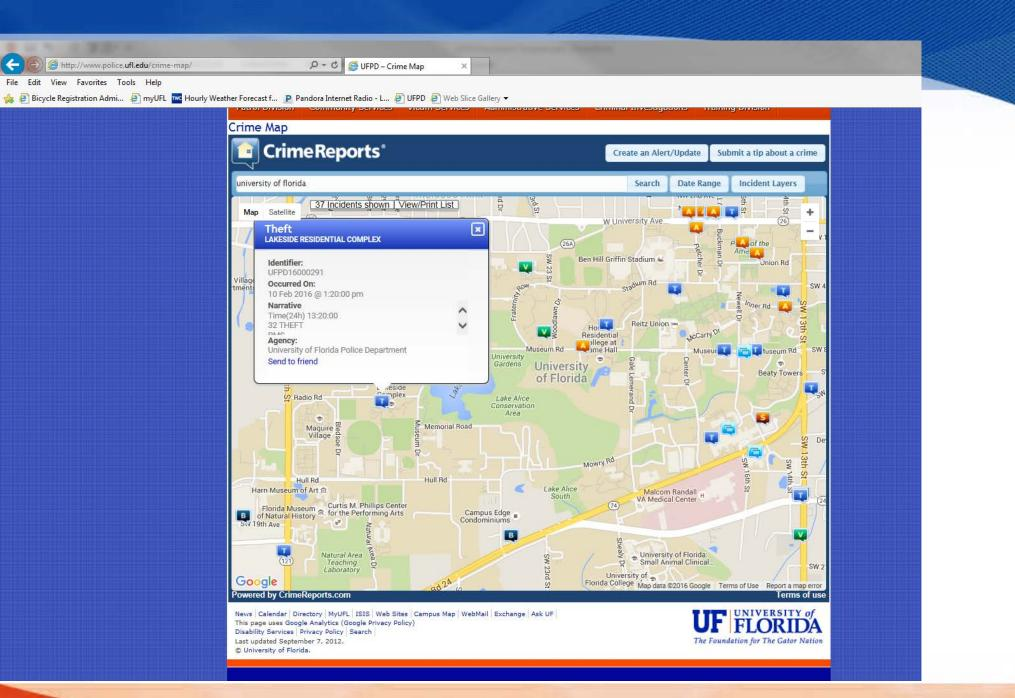


"UFPD Campus Advisory Committee"











Major Divisions: Criminal Investigations Division Community Services Division Training Division Patrol Division

<u>2013</u>	<u>2014</u>	<u>2015</u>	
34,066	31,549	34,435	Calls for service
2460	2569	2690	Reports generated
324	374	445	Arrests/NTAs
155	128	125	Sworn Complaints
121,438	126,551	139,742	SNAP Escorts
437	483	329	RAD (Rape Aggression Defense Training)



Mandated Response to Resistance Training for <u>ALL</u> UFPD Officers

•Police Academy Training _____ 200 hours



Review/Enhancement of Protocol for Event

Management

Arrest for disruption

Escort out

Remind Event leader of opportunities to end event

Request leave

Give warning

Request compliance with event rules

UF Administration

(Office of the Dean of Students, Moderator)

Request Law Enforcement intervention

End presentation

Give warning

Request compliance

Ushers/Supervisors

(students, event staff)

Request compliance with established rules

Remind/warn of rules

options



UFPD Taser Incidents Synopsis- UF students *All deployments regardless if other types of force were also used

	То	tal		Total	То	tal
Method	2001-2013	2014		2015	2001-2015	%
Drive Stun	6	1		0	7	53.85%
Darts Fired	5	1		0	6	46.15%
			Factors Documente	d For Taser Incident		
Active Resistance	8	1		0	9	69.23%
Fighting	4	1		0	5	38.46%
Suicidal	2	0		0	2	15.38%
Drugs	0	0		0	0	0.00%
Alcohol	5	2		0	7	53.85%
Weapon	4	0		0	4	30.77%
Exited Delerium	0	0		0	0	0.00%
Injuries	0	0		0	0	0.00%



UFPD Taser Incidents Synopsis- Non-Students *All deployments regardless if other types of force were also used

	То	tal		Total	То	tal
Method	2001-2013	2014		2015	2001-2015	%
Drive Stun	12	0		0	12	52.17%
Darts Fired	10	0		1	11	47.83%
			Factors Documente	d For Taser Incident	-	
Active Resistance	16	0		1	17	73.91%
Fighting	11	0		1	12	51.17%
Suicidal	0	0		0	0	0.00%
Drugs	5	0		0	5	21.74%
Alcohol	7	0		1	8	34.78%
Weapon	2	0		0	2	8.70%
Exited Delerium	1	0		0	1	4.35%
Injuries	0	0		0	0	0.00%



Comparison of Response to Resistance Statistics Between Local Law Enforcement Agencies

	2014			2015		
	UFPD	GPD	ASCO	UFPD	GPD	ASCO
Calls for Service	31,549	117,235	99,887	34,435	109,369	108,842
Factor over UFPD		3.7	3.2		3.2	3.2
Response to Resistance Incidents	2	85	122	2	66	63
Factor over UFPD		42.5	61.0		33.0	31.5
Firearm	0	0	2	0	0	4
Taser	1	36	76	1	22	40
Baton	0	2	0	0	0	0
OC Spray	0	0	0	0	0	3
Hard Empty Hand	1	29	33	0	31	15
К-9	0	18	11	0	7	9

For compatibility purposes these figures do not include the drawing of a firearm or use of hobble restraints.



Uniform Crime Reporting Comparison between Local Agencies

UCR Comparison	2014			2015		
	UFPD	GPD	ASCO	UFPD	GPD	ASCO
Violent crime	13	817	572	15	930	543
Non-Violent crime	574	4580	2086	477	4617	1864
Total Part 1 Crimes	587	5397	2658	492	5547	2407
Violent Crime Includes: Murder, Rape, Robbery, and Aggravated Assault/Stalking						
Non-Violent Crime Include	s: Burglary, I	arceny, and	Motor Vehi	cle Theft		



UFPD Response to Resistance Review

Every response to resistance incident is thoroughly reviewed to determine if it was:

- In compliance with state law
- In compliance with UFPD directives
- Reasonable and necessary



Response to Resistance Analysis

	2011	2012	2013	2014	2015
Total Reviews	10	12	8	9	12
Firearm Discharged					1
Firearm Displayed	5	4	5	4	9
Taser Deployed	1	2	1	2	1
OC Deployed	1	1			
Baton Strike					
Hard Hand Control	1	2	1		
Soft Hand Control				1	2
Less Lethal Impact					
Ripp Hobble	2	2	1	2	
Suspect injured		1		1	



Response to Resistance Incident Factors

	2014 (9)	2015 (12)
UF Student	3	2
Call for Service	5	4
Proactive Response	3	4
Traffic Stop	1	2
Stolen Vehicle	0	1
Burglary Response	0	0
Fighting	1	4
Drugs/Alcohol	5	2
Excited Delirium	0	0
Weapons	2	5



UF CSA Program

•The Department of Education (DOE) established the position of the Campus Security Authority (CSA) in accordance with requirements outlined in the Jeanne Clery Disclosure of Campus Security Policy and Campus Crime Statistics Act.

•A faculty member may be designated as a UF CSA based on his/her role as a organization advisor.

•All UF CSAs are reminded of their roles/responsibilities, as well as training requirements on a bi-annual basis during the Spring and Fall semesters. These reminders are sent via email correspondence directly to each CSA.

•The bi-annual training consists of viewing the UF CSA training video that is found on-line at http://www.police.ufl.edu/csa-training-video/.

•The UF CSA Coordinator ensures all reports received are reviewed to decide if a UF Alert (Emergency Notification or Timely Warning) is required.

•The UF CSA Coordinator also ensures the incident is documented on both the Daily Crime Log and the University of Florida's Annual Security and Fire Safety Report (ASFSR) which is submitted to the Department of Education and made available to the university community by October 1st.



2015 UF Alerts Summary

http://ufalerts.ufl.edu/uf-alert-statistics/

Incident	Number of Messages	Date Issued
UF Alert Test	1	01/13
Suspicious Package – Lake Nona RAC	2	03/16
Robbery – W. University Avenue	2	03/29
Timely Warning – SW 5 th Avenue	1	04/16
Armed Suspect – Matherly / Lake Alice Area	7	04/23
Timely Warning – SW 16 th Court	2	05/07
Timely Warning – JWRU Threat	1	05/11
UF Alert Test	2	06/17
Armed Robbery – Near Sorority Row	6	08/17
Armed Robbery – SW 20 th Avenue	6	08/19
Timely Warning – SW 20 th Avenue	1	08/25
Armed Robbery – SW 14 th Drive	12	08/28
Timely Warning – SW 2 nd Avenue	1	08/29
Timely Warning – NW 3 rd Avenue	1	09/05
Armed Robbery – NW 17 th Street	3	09/10
Building Fire – Keys Residential Complex	5	09/19
Armed Robbery – NW 4 th Avenue	5	10/09
HazMat – Communicore	3	10/13
Timely Warning – NW 3 rd Place	1	10/28
Armed Robbery – SW 9 th Road	5	10/30
Timely Warning – Gator City / Sorority Row	1	10/30
Timely Warning – W. University Avenue	1	11/08
Armed Robbery – SW 9 th Road	4	11/08
HazMat – Music Building	4	11/10
Armed Robbery – W. University Avenue	5	11/17
Armed Robbery – SW 3 rd Avenue	4	11/17
UF Alert Test	1	11/19
Timely Warning – NW 15 th Terrace	1	12/11
Armed Robbery – SW 33 rd Place	4	12/23
TOTAL	92	

